Signet 9900-1BC Batch Controller System



Member of the SmartPro® Family of Instruments



The Signet 9900-1BC Batch Controller system provides control capability and process fine-tuning in a familiar package. The programming interface uses a four-button keypad and an intuitive menu for adjusting a batching system to the best performance possible. Choose between simple or advanced modes. In simple mode, relay outputs can be used for batching, external counter, missing signal alarm and 4 to 20 mA output can be used to indicate batch status. In advanced mode relays can also be used for end of batch pulse, two-stage shutdown, overrun alarm, high flow detection, total volume or source volume alarm.

New to Generation IV, Automatic Overrun Compensation feature. The 9900-1BC can measure excess flow after a batch stops and use it to reduce flow to the next batch by de-energizing the batch relay early, thus closing the flow control valve, and eliminating batch overrun.

Designed for a variety of batch applications, the 9900-1BC can save up to 10 batch sizes for batching or blending a variety of liquid volumes. Customize batch names for easy distinction between batches. One K-Factor can be used for all batches, or use a different K-Factor for each batch for when different liquids are batched. User can choose to be prompted prior to starting a batch with a Yes/No or with a password to prevent inadvertently starting a batch.

The 9900-1BC operates on 10.8 to 35.2 VDC, regulated. Connect a remote start or stop switch for remote batch control. Use the end-of-batch pulse to trigger the next step in the process.

Features

- Rear Enclosure option means the 9900-1BC Batch Controller can be installed on a pipe or wall mounted in addition to panel mount installations
- Store up to 10 batch sizes for batching or blending a variety of liquid volumes
- Customize 10 batch names for easy distinction between batches
- Modular Design Can be purchased as a complete system or add a Batch Module and Relay Module to an existing 9900 Transmitter (Generation II or later)
- Automatic Overrun Compensation can eliminate excess flow by automatically reducing the next batch size by the overrun value of previous batch
- Remote control wiring with start, stop & resume terminals for remote batch control
- 3 programmable relays, one open collector, two dry contact relays
- Two-stage control to prevent overfilling or to minimize water hammer
- Confirmation START/RESUME Can prompt user prior to starting each batch with a Yes/No or password to prevent inadvertently starting a batch
- Enter 10 different K-Factors one per batch for when different liquids are batched









Applications

- Batch Process
- Filter Backwash Initiation
- Chemical Addition
- Canning and Bottling
- Tank Filling
- Bulk Storage Transfer
- Chemical Processing
- Food and Beverage
- Life Sciences
- Water Treatment

U.S. Patent No.: D662,844 S Taiwan Patent No.: D147,150

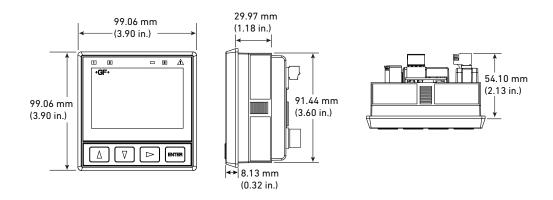
Specifications

General					
Input Channels		One			
System Response		Response time limited by sensor, maximum transmitter delay 300 mS			
Terminal Blocks		Pluggable screw type	16 AWG max wire gauge		
Enclosure an	d Display	, ,,			
Case Material		PBT			
Window		Shatter-Resistant Glass			
Keypad		4 buttons, injection-molded silicone rubber seal			
Display		Backlit, 7- and 14-segment			
Indicators		Dial-type digital bar graph			
Update Rate		1 s			
LCD Contrast		5 settings			
Enclosure Siz	e and Color	½ DIN			
Mounting	Panel	14 DIN, ribbed on four sides for use with mounting bracket for panel mount installations			
Wall		Large enclosure (sold as an accessory) that encases the panel mount transmitter or using optional rear enclosure			
	Pipe	Using optional rear enclosure			
Environment	al Requirements				
	ating Temperature				
Backlit LCD		-10 °C to 70 °C	14 °F to 158 °F		
Storage Temp	erature	-15 °C to 70 °C	5 °F to 158 °F		
Operating Temperature		-10 °C to 70 °C	14 °F to 158 °F		
Relative Humi		0 to 100% condensing fo	or field and panel mount (front only);		
		0 to 95% non-condensin	g for panel mount back side		
Maximum Altitude		4,000 m (13,123 ft)			
Enclosure Rating		Designed to meet NEMA 4X/IP65 (front face only)			
Input Power					
DC		24 VDC input; range: 10.	8 to 35.2 VDC regulated		
Overvoltage Protection		48 Volt transient protection	on device		
Current limitir	ng for circuit protec	tion			
Reverse-Volta	ge Protection				
Input Specific	cations				
Digital (S³L)		Serial ASCII, TTL level, 9600 bps			
Accuracy		Determined by sensor			
Frequency					
	Sensitivity	80 mV @ 5 Hz, mV thres	hold gradually increasing with frequency		
	Range	0.5 Hz to 1500 Hz @ TTL	level input for open collector		
	Accuracy	± 0.5% of reading max e	rror @ 25 °C		
	Repeatability	± 0.2% of reading			
	Resolution	1 μs			
	Update Rate	150 ms nominal			
Power to Sens	sors				
	Voltage	+4.9 to 5.5 VDC @ 25 °C, r	regulated		
	Current	20 mA max.			
	Short Circuit	Protected			
Power Supply					
	Reverse Polarity	Protected			

Specifications (continued)

Output Spec					
Relay Speci	ifications				
		Dry Contact Relays (2)	Open Collector (1)		
	Туре	SPDT	NPN		
	Form	С	N/A		
	Max. Voltage Rating	30 VDC or 250 VAC	30 VDC		
	Max. Current Rating	5 A	50 mA		
Hysteresis		Adjustable (absolute in Engineering Units)			
Latch		Reset in test screen or view mode			
Delay		9999.9 seconds (maximum)			
Test Mode		Set On or Off			
Maximum Pu	ulse Rate	400 pulses/minute			
Volumetric F	Pulse Width	0.1 s to 3200 s			
4 to 20 mA Current Loop Output		ANSI-ISA 50.00.01 Class H (passive: external power required)			
	Output	1			
	Span	3.8 to 21 mA			
	Zero	4.0 mA factory set; user programmable from 3.8 to 4.2 mA			
	Full Scale	20.00 mA factory set; user programmable 19.0 to 21.0 mA			
	Accuracy	± 32 μA max. error @ 25 °C @ 24 VDC			
	Resolution	6 μA or better			
	Temperature Drift	± 1 μA per °C			
	Power Supply Rejection	± 1 μA per V			
	Isolation	Low voltage (< 48 VAC/DC)	Low voltage (< 48 VAC/DC)		
	Voltage	10.8 to 35.2 VDC			
	Max. Impedance	250 Ω @ 12 VDC	500 Ω @ 18 VDC	750 Ω @ 24 VDC	
	Update Rate	150 ms nominal			
	Short circuit and reverse	polarity protected			
	Adjustable Span	Reversible			
	Error Condition	Selectable error condition 3.6 or 22 mA or NONE			
	Actual update rate determined by sensor type				
	Test Mode	Increment to desired curre	ent (range 3.6 to 21.0	00 mA)	
Shipping W	eights				
Base Unit		0.63 kg	1.38 lb		
Batch Module		0.16 kg	0.35 lb		
Relay Module		0.19 kg	0.41 lb		
Standards a	and Approvals				
		CE, UL, CUL, FCC			
		RoHS compliant, China Rol	HS		
		Manufactured under ISO 9		14001 for Environmental Managemen	

Dimensions



and OHSAS 18001 for Occupational Health and Safety

System Overview

Panel Mount

Signet Model 9900-1BC Batch Controller System

(Includes mounting bracket and panel gasket)



Signet Model 9900-1BC Batch Controller System

with Wall Mount Accessory or Rear Enclosure



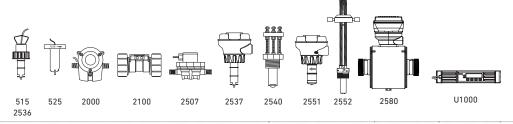


(power supply sold separately)

Pipe, Tank, Wall Mount



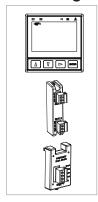
Signet Sensors - Flow



Signet Fittings - See individual sensor data sheets

All sold separately

Ordering Information



Mfr. Part No.	Code	Description
3-9900-1BC	159 001 770	Batch Controller System
3-9900-1P	159 001 695	9900 Panel Mount Transmitter
3-9900.393	159 001 698	Relay Module - 2 DCR (dry contact relays)
3-9900.397	159 310 163	Batch Module

Accessories and Replacement Parts

Mfr. Part No	Code	Description
6682-1102	159 001 710	DC Power Plug, 2 Pos, Right Angle
6682-1103	159 001 711	Relay Module Plug, 3 Pos, Right Angle
6682-1104	159 001 712	Loop Power Plug, 4 Pos, Right Angle
6682-3004	159 001 725	Freq/S ³ L Plug, 4 Pos, In-Line
6682-3104	159 001 713	Freq/S ³ L Plug, 4 Pos, Right Angle
7310-1024	159 873 004	24 VDC Power Supply, 10W, 0.42 A
7310-2024	159 873 005	24 VDC Power Supply, 24W, 1.0 A
7310-4024	159 873 006	24 VDC Power Supply, 40W, 1.7 A
7310-6024	159 873 007	24 VDC Power Supply, 60W, 2.5 A
7310-7024	159 873 008	24 VDC Power Supply, 96W, 4.0 A
3-9900.390	159 001 714	Standard Connector Kit, Right Angle
3-9900.391	159 001 715	Connector Kit, In-Line
3-9900.392	159 001 700	Wall Mount Accessory
3-9000.392-1	159 000 839	Liquid Tight Connector Kit, NPT (1 pc.)
3-9900.399-1	159 001 834	Rear Enclosure, Hinged Cover
3-9900.399-2	159 001 835	Rear Enclosure, Flat Cover
3-0252	159 001 808	Configuration Tool
3-8050.396	159 000 617	RC Filter Kit

3-9900-1BC.099 Rev E (04/20)

© Georg Fischer Signet LLC