Signet 2580 FlowtraMag™ Meter





The Signet 2580 FlowtraMag is a full-bore plastic in-line style magnetic flow meter. The PVC body with titanium electrodes has no moving parts, and is two to three times lighter in weight compared to traditional metal magmeters on the market. It is designed for high accuracy flow measurement in short pipe runs, making it an ideal solution for industrial applications where performance and simplicity are important.

The FlowtraMag design is factory calibrated with certificate at $\pm 1\%$ of reading accuracy. It is offered in corrosion resistant materials to provide long-term reliability with minimal maintenance costs. The LED indicators show at-a-glance system status, including normal operation, zero flow and partially filled pipe detection.

The flow meter provides three different outputs; field selectable frequency or digital (S³L) as well as analog 4 to 20 mA. The FlowtraMag is capable of temperature readings of the media using the Signet 0252 Configuration Tool or GF Config Tool Bluetooth® app. The GF Config Tool Bluetooth® app supports iOS and Android for simple on-the-fly user configuration.

These versatile, easy-to-install meters deliver accurate flow measurement in pipe sizes of DN25 (1 in.), DN50 (2 in.) and DN100 (4 in.), optimized for performance in short pipe runs often associated with final effluent lines, well heads and water treatment skids.



Features

- No moving parts
- Lighter in weight compared to traditional metal magmeters
- Reduced straight run requirements, ideal for final effluent lines, wellheads and skids
- Factory calibrated with certificate (±1% of reading accuracy)
- · Partially filled pipe detection status indicator
- Visual LED indicators make sensor status clear and easy to read
- Reverse flow direction configurable with 0252 Configuration Tool or GF Config Tool Bluetooth® App
- Capable of temperature readings of the media using the 0252 Configuration Tool or GF Config Tool Bluetooth® App
- One device with three different outputs: field selectable Frequency or Digital (S³L), and analog 4 to 20 mA
- On-the-fly configuration with GF Config Tool Bluetooth® App
- Bluetooth® 4.2 capable, support iOS and Android for simple user configuration



Applications

- Chemical Processing/Production
- Cooling Tower
- Filtration Systems
- Water and Wastewater Treatment
- Municipal and Industrial Water Distribution
- Pool and Aquatics
- Process Control, Water Process Flow
- Reverse Osmosis
- Scrubber Systems
- Metal Recovery and Landfill Leachate
- Mining

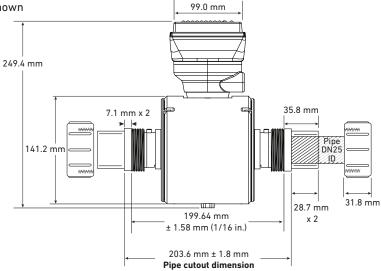
Specifications

Specifications				
General	_			
Pipe Size Range	DN25, DN50, DN100	1 in., 2 in., 4 in.		
low Range	0.02 to 10 m/s	0.07 to 33 ft/s		
3-2580-P-T-010	0.53 LPM to 266.35 LPM	0.14 to 70.36 GPM		
I-2580-P-T-020	2.23 LPM to 1112.60 LPM	0.59 to 293.92 GPM		
I-2580-P-T-040	8.72 LPM to 4357.83 LPM 2.30 to 1151.22 GPM			
linimum Conductivity	20 μS/cm – water based			
ower Cable Wire	7.6 m (25 ft) 2-conductor shie	lded		
Output Cable Wire	7.6 m (25 ft) 5-conductor shie	lded		
Cable wires may be extended up	to 305 m (1000 ft), special orde	ronly		
Vetted Materials				
low Tube Body	PVC			
Electrode	Titanium, grade 2			
)-rings	FKM			
Performance				
Accuracy	± 1% of reading plus ± 0.01 m	n/s (0.033 ft/s), reference condition 50 μS/cm and water based		
Repeatability	± 0.5% of reading @ 25 °C (77 °F)			
ow Flow Cutoff	-	± 0.5% of reading @ 25 °C (77 °F) 0.02 m/s (0.07 ft/s) (adjustable via 0252 Configuration Tool or GF Config Tool App)		
	0.02 111/5 (0.07 11/5) (aujustabi	e via 0252 Configuration 100t of GF Config 100t App)		
Electrical	0.4.1/00			
OC Power (Functional Rating)	24 VDC, max 24 W (12 to 32 VI	JC)		
Reverse Polarity Protected	Up to 35 VDC			
Over-Voltage Maximum Rating	35 VDC			
Current Output				
Passive (low power)	4 to 20 mA per ANSI-ISA 50.00.01 Class H			
Active Output	4 to 20 mA			
Passive Loop Voltage	12 to 32 VDC			
loop Accuracy	±32 μA (@ 25 °C @ 24 VDC)			
.oop Resolution	5 μΑ			
oop Span	3.8 mA to 21 mA			
Fror Condition	None, 3.6 mA or 22 mA			
Max. Cable	300 m (1000 ft)			
Max. Loop Resistance	600 Ω @ 24 VDC			
	Compatible with PLC, PC or si	milar equipment		
requency Output				
requency	5 to 24 VDC, 50 mA max.			
requency Range	0 to 1500 Hz			
Max. Cable	300 m (1000 ft)			
Max. Pull-up Voltage	30 VDC, 10k pull-up recomme	ended		
, , , , , , , , , , , , , , , , , , ,	i	9900, 9950, and 0486 Profibus Concentrator		
Digital (S³L) Output	, companies man eigens eigen			
Digital (S ³ L)	4.5 to 5.5 VDC			
rigitat (5 L)		ps Compatible with Signet 8900, 9900, 9950 and 0486 Profibus Concentrate		
Max. Cable Length	Application dependent	ps compatible with signer 0700, 7700, 7700 and 0400 Frombus concentrate		
Invironmental Requirements	Application dependent			
Enclosure	NEMA 4X / IP65			
	0 to 95% non-condensing			
Relative Humidity Storage Temperature				
	-10 °C to 60 °C (14 °F to 140 °	¹ F)		
perating Temperature	10.00 . (0.00	44.05 + 440.05		
Ambient	-10 °C to 60 °C	14 °F to 140 °F		
Media	0 °C to 60 °C	32 °F to 140 °F		
JL Environmental Rating	UL 50, Type 6P Storage	Trainer.		
Altitude	4,000 m	13,123 ft		
Pressure/Temperature Ratings				
Maximum Operating Pressure	10 bar @ 23 °C (145 psi @ 73	°F)		
DN25 (1 in.) and DN50 (2 in.)	3.5 bar @ 60 °C (51 psi @ 140	J°F)		
N100 (4 in.)	2.27 bar @ 60 °C (33 psi @ 140 °F)			
Shipping Weight				
3-2580-P-T-010	3.4 kg	7.5 lbs		
3-2580-P-T-020	4.5 kg	9.9 lbs		
3-2580-P-T-040	8.3 kg	18.3 lbs		
Standards and Approvals				
	CE, FCC, NSF pending			
	UL, CUL Recognized Component			
	RoHS compliant, China RoHS			
		I for Quality, ISO 14001 for Environmental Management and OHSAS 18001 to		
www.gfsignet.com	Occupational Health and Safe	ty.		

Dimensions

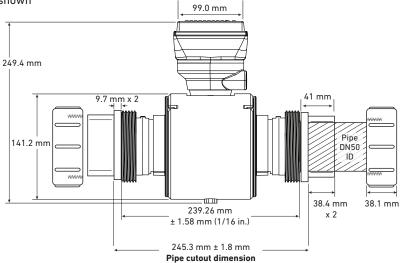
DN25

Union ends and union nuts shown



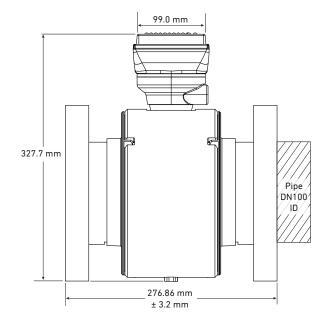
DN50

Union ends and union nuts shown



DN100

Flange bolt kits and gaskets not shown (sold separately)

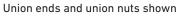


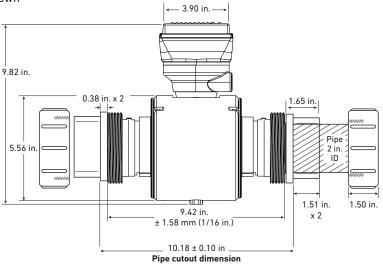
Dimensions

1 in.

– 3.90 in. – Union ends and union nuts shown 9.82 in. 0.28 in. x 2 1.41 in. 5.56 in. 1.25 in. 1.13 in. 7.86 in. x 2 ± 1.58 mm (1/16 in.)

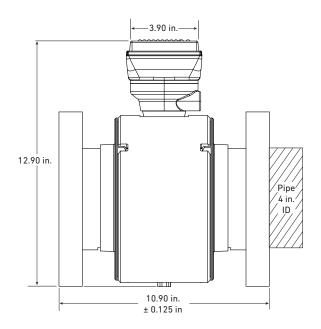
2 in.





8.42 ± 0.10 in Pipe cutout dimension

4 in. Flange bolt kits and gaskets not shown (Sold separately)



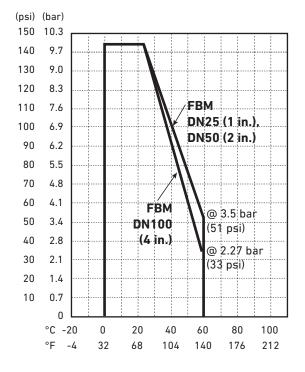
System Overview

Stand-Alone	Panel Mount	Pipe, Tank, Wall	4 to 20 mA Output	Automation System
Signet 2580 FlowtraMag	Signet Instruments - 8900 - 9900-1P - 9900-1BC - 9950	Signet Instruments - 9900-1 with 3-8050-1 Universal Mount Kit - 9900-1BC with Rear Enclosure	- Customer Supplied Chart Recorder, Programmable Logic Controller or - Programmable Automation Controller	0486 Profibus Concentrator and Customer Supplied Programmable Logic Controller or Programmable Automation Controller
		+	OR CONTROL OF THE PARTY OF THE	+
	Signet 2580 FlowtraMag - 3-2580-P-T-010 - 3-2580-P-T-020 - 3-2580-P-T-040			

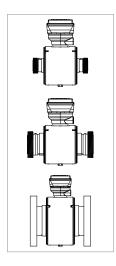
Temperature/Pressure Graph

Note:

The pressure/temperature graphs are specifically for the Signet sensor. During system design the specifications of all components must be considered. In the case of a metal piping system, a plastic sensor will reduce the system specification.



Ordering Information



Mfr. Part No.	Code	Description
3-2580-P-T-010	159 001 874	FlowtraMag, PVC Union, FKM, Titanium, DN25 (1 in.)
3-2580-P-T-020	159 001 875	FlowtraMag, PVC Union, FKM, Titanium, DN50 (2 in.)
3-2580-P-T-040	159 001 876	FlowtraMag, PVC Flange, FKM, Titanium, DN100 (4 in.)

Accessories and Replacement Parts

Mfr. Part No.	Code	Description
3-0252	159 001 808	0252 Configuration Tool
854-040	-	4 inch SCH 80 Van Stone Flange
37X002118	-	4 inch FKM Full Face Flange Gasket - 150# ANSI bolt pattern
37Z000069	-	4 inch Van Stone Flange bolt kit 316 SS - 150# (UNC bolts, SAE washers and nuts)
-	721 790 114	DN100 Flange Adapter, PVC-U Metric
-	721 700 014	DN100 Backing Flange, PVC-U Metric
-	161 375 904C	d32/DN25 Union End, metric
-	161 375 907C	d63/DN50 Union End, metric
-	161 375 430C	1" Union End, PVC
-	161 375 433C	2" Union End, PVC
3VGHR0A32C	-	ASTM / Union Nut, metric DN25 & 1", PVC
3VGHR0A63C	-	ASTM / Union Nut, metric DN50 & 2", PVC
9152-219	-	ASTM / O-Ring, metric DN25 & 1"
9152-332	-	ASTM / O-Ring, metric DN50 & 2"
-	749 440 714	DN100 Flange Profile Gasket