# Signet 2350 Temperature Sensor





Blind Transmitter or Digital (S3L) Sensor

The Signet 2350 Temperature Sensor has a one piece injection molded PVDF body that is ideal for use in high purity applications. It also outlasts metal sensors in aggressive liquids and eliminates the need for costly custom thermowells. These sensors are available with a proprietary digital (S³L) output or field-scaleable 4 to 20 mA output.

Dual threaded ends ( $\frac{3}{4}$  in. NPT) allow submersion in process vessels, or in-line installation with conduit connection. An integral adapter kit (sold separately) may be used to create a compact assembly with field mount versions of the Signet 9900 Transmitter.

### **Features**

- 4 to 20 mA or digital (S3L) output
- Standard ¾ in. NPT process connection
- One-piece injection molded PVDF body
- Pt1000 platinum RTD in extended tip for quick response
- Easy installation
- Threaded for in-line or submersible installation







### **Applications**

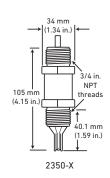
- Plating Bath Temperature Control
- Heat Exchange Monitor
- R.O. and D.I. System Monitor
- Hot/Cold Mixing System Monitor
- Data Acquisition
- Cooling Loops
- Effluent Monitoring
- HVAC
- Chemical Processing

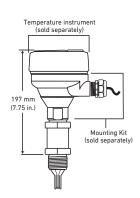
# **Specifications**

General					
Output		Digital (S³L) output or 4 to 20 mA			
Accuracy		±0.5 °C (±0.9 °F)			
Response Time, τ		10 seconds			
Repeatability		±0.1 °C (±0.2 °F)			
Resolution		0.01 °C (0.02 °F)			
Sensing End Connection		3/4 in. NPT male thread			
Cable End Connection		3/4 in. NPT male thread			
Wetted Materials		77 III II I III III II II II II II II II			
Sensor Housing		PVDF			
Electrical		175			
Power Reg	uirements				
	Digital (S <sup>3</sup> L)	5 to 6.5 VDC ±10%, < 1 .5 m	Δ		
	4 to 20 mA	12 to 24 VDC ±10%, regulat			
Cable Leng		4.6 m (15 ft) cable length can also be extended up to 121 m (400 ft)			
Cable Type		PVC jacketed, 3-conductor with shield 22 AWG, Blk/Red/White/Shld			
Digital (S³L		Serial ASCII, TTL Level 9600 bps.			
2.9 (0 -	., опіриї	Reverse polarity and short circuit protected.			
4 to 20 mA	Output				
Accuracy		±32 μΑ			
Resolution		< 5 μΑ			
Span		4 to 20 mA factory calibrated 0 °C to 100 °C (32 °F to 212 °F)			
Maximum Loop Impedance		50 Ω @ 12 V			
		325 Ω @ 18 V			
		600 Ω @ 24 V			
Update Rate		< 100 ms			
Maximum	Temperature/Pre	ssure Rating			
Operating Temperature					
In-line Mounting		-10 °C @ 16 bar to 100 °C (	@ 7.5 bar	14 °F @ 232 psi to 212 °F @ 108 psi	
Submersible Mounting		-10 °C @ 16 bar to 85 °C @ 7.5 bar		14 °F @ 232 psi to 185 °F @ 108 psi	
Storage Temperature		-55 °C to 100 °C		-67 °F to 212 °F	
Relative Humidity		0 to 95% non-condensing			
Shipping V	Veight				
		0.22 kg	0.5 lb		
Standards	and Approvals				
		CE, FCC			
		RoHS compliant, China RoHS			
		Manufactured under ISO 90 and OHSAS 18001 for Occu		and ISO 14001 for Environmental Management th and Safety	

See Temperature and Pressure graphs for more information.

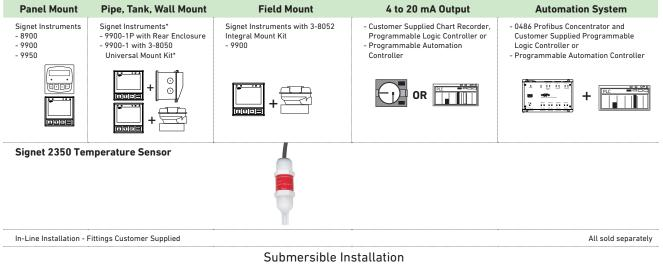
# **Dimensions**





### **System Overview**

#### In-Line Installation



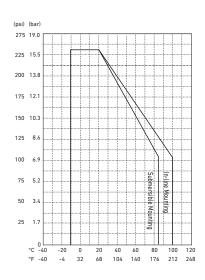


<sup>\*</sup>For tank or wall mount installations, user must use the Universal Adapter Kit (3-8050)

## **Temperature/Pressure Graphs**

### Note:

The pressure/temperature graphs are specifically for the Signet sensor. During system design the specifications of all components must be considered. In the case of a metal piping system, a plastic sensor will reduce the system specification. When using a PVDF sensor in a PVC piping system, the fitting will reduce the system specification.



<sup>\*\*</sup>Refer to the Signet Submersion Kit brochure (3-0000.707) located on our website for installation suggestions and options.

#### **Ordering Notes**

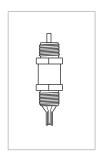
3-2350-X sensor can be mounted with an instrument in an integral configuration by doing the following:

- Order Integral adapter kit 3-8052 (sold separately) to connect the instrument (sold separately) directly onto the sensor.
- 2) Order an instrument (sold separately). The following instrument part number is compatible with the 2350 for integral mounting: 3-9900-1.
- 3) Refer to the Signet Submersion Kit brochure (3-0000.707) located on our website for installation suggestions and options.

### **Application Tips**

- For submersible sensor mounting, always use a water tight conduit and a cable gland to prevent moisture intrusion.
- To extend the cable, use a 3-conductor shielded cable and junction box.
- Sensors with extended cables available, contact Special Order products.

### **Ordering Information**



Mfr. Part No.	Code	Output and Cable Length			
Temperature Sensor					
3-2350-1	159 000 021	Digital (S³L) and 4.6 m (15 ft) cable			
3-2350-3	159 000 920	Current (4 to 20 mA) and 4.6 m (15 ft) cable			

# **Accessories and Replacement Parts**

Mfr. Part No.	Code	Description	
5523-0322	159 000 761	Sensor Cable (per ft), 3 cond. plus shield, 22 AWG	
3-8052	159 000 188	¾ in. Integral Mounting Kit	
3-8052-1	159 000 755	34 in. NPT Mount Junction Box with one liquid tight connector and cap with junction terminals	
3-9000.392-1	159 000 839	Liquid Tight Connector Kit, NPT (1 connector)	
3-9000.392-2	159 000 841	Liquid Tight Connector Kit, PG 13.5 (1 connector)	
3-0252	159 001 808	Configuration Tool	
	<b>Contact Factory</b>	Custom Cable Length Available	